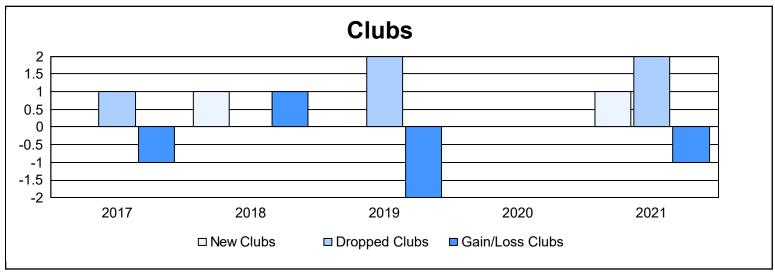
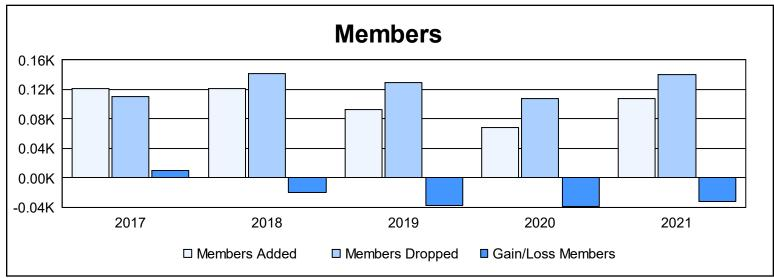
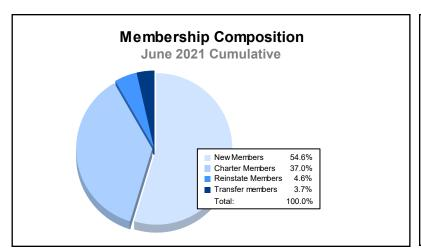
District 14 C

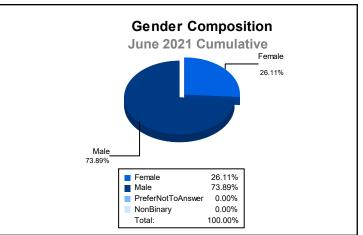
As of June 2021 Cumulative

Year	New Clubs	Dropped Clubs	Gain/ Loss Clubs	New Members	Charter Members	Reinstate Members	Transfer Members	Total Member Added	Total Members Dropped	Gain/ Loss Members
2016-2017	0	1	-1	114	0	2	5	121	111	10
2017-2018	1	0	1	89	26	3	3	121	141	-20
2018-2019	0	2	-2	76	7	4	6	93	130	-37
2019-2020	0	0	0	55	2	5	7	69	108	-39
2020-2021	1	2	-1	59	40	5	4	108	140	-32
Average	0	1	-1	79	15	4	5	102	126	-24









MBR0065 Page 2 of 2 11/15/2021 2:32:09AM